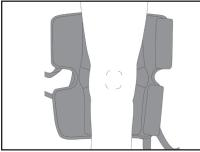
Knapptm Hinged Knee Orthosis 16"

Warnings and Instructions: Review carefully, proper application is required

1

3

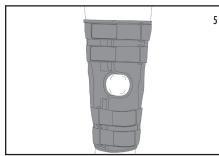
Warning: This device will not prevent or eliminate risk of injury. Do Not Overtighten. If swelling, pain, skin irritation, or an unusual reaction occurs, discontinue use immediately and consult your medical professional. This device should not be worn by persons with known allergies to neoprene. Care: Hand wash using mild soap. Rinse thoroughly. Air dry only. Do not tumble dry.



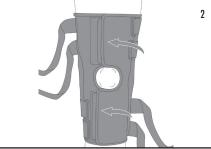
1. Center brace on back of lea.



3. Pull lower straps through loop locks and fasten.



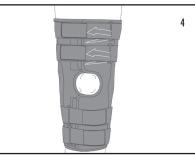
5. Finished application.



5658

5658HH

2. Pull upper and lower flaps and fasten.



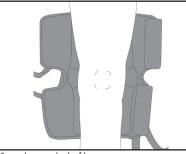
4. Pull upper straps through loop locks and fasten.

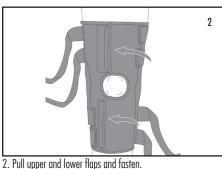


Warnings and Instructions: Review carefully, proper application is required

3

Warning: This device will not prevent or eliminate risk of injury. Do Not Overtighten. If swelling, pain, skin irritation, or an unusual reaction occurs, discontinue use immediately and consult your medical professional. This device should not be worn by persons with known allergies to neoprene. Care: Hand wash using mild soap. Rinse thoroughly. Air dry only. Do not tumble dry.

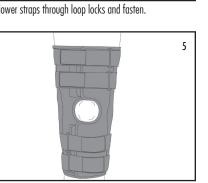




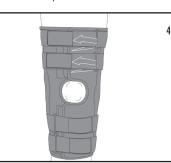
1. Center brace on back of leg.




3. Pull lower straps through loop locks and fasten.



5. Finished application.



4. Pull upper straps through loop locks and fasten.





1185 E Main St., Santa Paula, California 93060 California: 800-221-5465, National: 800-654-3241 International: 805-525-4244, fax: 805-933-2348 U.S. fax: 800-559-5975, www.hely-weber.com



Rev C





1185 E Main St., Santa Paula, California 93060 California: 800-221-5465, National: 800-654-3241 International: 805-525-4244, fax: 805-933-2348 U.S. fax: 800-559-5975, www.hely-weber.com



